WPI

CONTRIBUTORS AND LEADERS FROM DAY ONE

CAREER DEVELOPMENT CENTER


2012 POST-GRADUATION STATISTICAL REPORT

WPI IS PROUD TO BE KNOWN AS ONE OF THE NATION'S PREMIER TECHNOLOGY-FOCUSED UNIVERSITIES WITH A DISTINCTIVE PROJECT-BASED CURRICULUM. OUR HANDS-ON APPROACH TO RESEARCH AND LEARNING TURNS DEDICATED STUDENTS INTO VISIONARIES AND INNOVATORS OF THE FUTURE.

Using outling propretary lief Development control year and generate cord

alt

alop



WPI is pleased to present the Class of 2012 statistical report. This year, the Career Development Center received more than 1,000 completed post-graduation surveys, for an overall response rate of 93 percent. Response rates in 2011 and 2010 were 92 percent and 96 percent, respectively. The data presented in this report includes only those students who reported their status.

Total placement levels of undergraduate students have remained steady over the past three years. More students entered the workforce directly, increasing from 55 percent in 2010 to 66 percent in 2012. Placement rates for those earning advanced degrees are exceptional, with 98 percent of graduates employed or pursuing additional education six months following graduation.

WPI continuously monitors the status of graduates that are still seeking employment, offering additional support as needed, as well as lifetime career services for all alumni.

Businessweek ranks WPI 15th in the nation for return on investment. In 2012, the average starting salary for graduates earning bachelor's degrees is \$56,723. This was 27 percent higher than the national average, as reported by National Association of Colleges and Employers (NACE). The average starting salary for a WPI graduate with a master's or PhD degree increased to \$72,633.

We take pride in our role in helping WPI graduates achieve great success in the business world. The Princeton Review rates WPI in the Top 20 for Career Services and NACE recognized WPI with its Innovation Excellence Award for Marketing and Branding. We encourage all students to use our services during their undergraduate years and continuing into their careers. And because these programs deliver, 87 percent of undergraduate students utilized WPI's career services in 2012, compared with a national average of 72 percent.

If you have any questions about this report, please feel free to contact the Career Development Center at 508-831-5260 or cdc@wpi.edu.

Stephen Flavin Vice President and Dean Academic and Corporate Development

CONTENTS

CLASS OF 2012: SUMMARY OF POST-GRADUATION ACTIVITIES	5
POST-GRADUATION DECISIONS	6
Engineering	6
Arts & Sciences	10
School of Business	16
DATA ON WOMEN AND UNDERREPRESENTED STUDENTS	17
EMPLOYER STATISTICS	18
Notable Hiring Employers of All Students, All Employment Types	18



ALL BACHELOR'S STUDENTS

Includes all students who reported their post-graduation status

Status	20 93% res		20 93% re:		20 96% res	
Employed	396	64%	391	60%	382	55%
Graduate School	121	19%	174	27%	203	29%
Military	15	2%	18	3%	12	2%
Total Placement	532	85 %	583	89 %	597	87 %
Still Seeking	90	15%	72	11%	93	13%
Students who used CDC Services		87%		91%		90 %

STARTING LOCATIONS, ALL STUDENTS *All Bachelor's, Master's and PhD Students*

Individual States		Other Locations	
Massachusetts	332	International	40
Connecticut	38	Southeast	24
New York	25	Pacific Coast	18
New Hampshire	20	Midwest	15
Rhode Island	20	Southwest	13
Pennsylvania	4		
New Jersey	3		
Maine	3		
Vermont	2		

ALL MASTER'S & PHD STUDENTS

Includes all students who reported their post-graduation status

Status	20 93 % re		20 92% res		20 96% re	-
Employed	332	87%	373	87%	320	81%
Graduate School	39	10%	29	7%	39	10%
Military	1	1%	1	0%	2	1%
Total Placement	372	98 %	403	94 %	361	92 %
Still Seeking	9	2%	24	6%	32	8%
Students who used CDC Services		56%		58%		59%

ORIGINS OF EMPLOYMENT OFFERS

As reported by Bachelor's, Master's, and PhD students

CDC

(includes job listings, on-campus recruiting, resume referral, internships, career fairs)

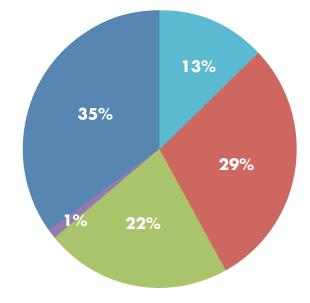
Referral

(includes faculty, alumni, family, and friends)

Web/Internet Resources

MQP

Other



POST-GRADUATION DECISIONS



BACHELOR OF SCIENCE DECISIONS

Majors included: Aerospace Engineering, Biomedical Engineering, Chemical Engineering, Civil Engineering, Electrical and Computer Engineering, Environmental Engineering, Mechanical Engineering and Robotics Engineering.

Status	20 93% res		20 94% re:		20 96% re	
Employed	253	62%	229	56%	213	52%
Graduate School	80	20%	124	31%	146	36%
Military	13	3%	15	4%	9	2%
Total Placement	346	85 %	368	91%	368	90 %
Still Seeking	60	15%	38	9%	42	10%
Students who used CDC Services		86 %		92 %		92 %

DECISIONS BY MAJOR

As reported by students of the Class of 2012

AEROSPACE ENGINEERING

Class of 2012 85% response
12
4
1
5

100% utilized services provided by the CDC. Double majors reported in Professional Writing.

WPI Average Salaries with a Bachelor's				
2012	2011	2010		
\$59,933	\$54,035	\$61,344		

Students in this major were employed by

Assurance Technology Corporation, BE Aerospace, Inc., Boeing, Bristol-Myers Squibb Company, Federal Aviation Administration, General Dynamics Electric Boat, Sava Industries, Inc., South Portland Aquatics Program, Summers for Senate, United States Navy, UTC-Pratt & Whitney

BIOMEDICAL ENGINEERING

Post-graduation Plans	Class of 2012 98% response
Employed	35
Graduate School	10
Military	0
Still Seeking	5

86% utilized services provided by the CDC. Double majors reported in Biochemistry, Chemical Engineering, Electrical and Computer Engineering, and Mechanical Engineering.

WPI Average Salari	es with a Bachelor's	
2012	2011	2010
\$50,773	\$52,734	\$52,425

Students in this major were employed by

Adams Golf, Allen Medical Systems, Biomedical Tissue Engineering Leaders, Boston Scientific, Cellanyx Diagnostics, ConforMIS, D & R Products, Dana-Farber Cancer Institute, DEKA Research and Development Corporation, EpigenDx, Grove Instruments, Harvard University, Intertek Group plc., InVivo Therapeutics, IPG Photonics Corporation, Kelly Scientific, LabCentrix LLC, LFI Medical, Liberating Technologies, Inc., Medtronic, Inc., MITRALIGN, NinePoint Medical, PointCare, Schlumberger Limited, TDC Medical, Inc., Teleflex Incorporated, Toxikon, Inc., University of Massachusetts Medical School, U.S. Army Natick Soldier Systems Center, Worcester Polytechnic Institute, Yale University

CHEMICAL ENGINEERING

Post-graduation Plans	Class of 2012 95% response
Employed	41
Graduate School	5
Military	0
Still Seeking	13

95% utilized services provided by the CDC. Double majors reported in Chemistry.

WPI Average Salaries with a Bachelor's				
2012	2011	2010		
\$59,942	\$62,216	\$60,395		

Students in this major were employed by

3D Systems, Inc., Abbotts Compounding Pharmacy, Inc., AECOM, Alexion Pharmaceuticals, American Bioanalytical, Inc., Bureau Veritas, Covidien, Daktari Diagnostics, Inc., The Dennis Group, LLC, Eagle Investment Systems LLC, ExxonMobil, Frito Lay, Inc., General Dynamics Electric Boat, General Electric, GLOBALFOUNDRIES, Inc., Gotham Ink Corporation, Hollingsworth & Vose, Intertek Group plc., ioMosaic Corporation, IPG Photonics Corporation, Lonza Group Ltd., New Hampshire Industries/Myers Manufacturing, Novartis Institutes of Biomedical Research, OFS FITEL LLC., Preece Incorporated, Rogers Corporation, The RoviSys Corporation, Schlumberger Limited, Turbosteam, LLC, United States Steel Corporation, University of Tennessee

CIVIL ENGINEERING

Post-graduation Plans	Class of 2012 95% response
Employed	34
Graduate School	9
Military	3
Still Seeking	12

89% utilized services provided by the CDC. Double majors reported in Environmental Engineering.

WPI Average Salaries with a Bachelor's					
2012 2011 201					
\$52,436	\$52,187	\$55,206			

Students in this major were employed by

CDM Smith Inc., Consigli Construction Co., Daniel O'Connell's Sons, Inc., DiBlasi Associates, P.C., ExxonMobil, Fair Share Alliance, Hayward Baker Inc., Helmes & Co LLC, Honeywell International Inc., Kiewit Corporation, Manafort Brothers, Inc., Massachusetts Department of Conservation and Recreation, Michael Baker Jr. Engineering, Morley Builders, National Grid USA Service Company, Inc., Royal Thai Air Force, SC Muha, SRL, SoftLine Consulting, Inc., Saint John's High School, Stamski and McNary, Inc., Stantec Inc., Suffolk Construction, Tetra Tech, Turner Construction Company, United States Air Force, United States Navy, Woodard & Curran, Worcester Polytechnic Institute, Zachry Nuclear Engineering, Inc.

ELECTRICAL AND COMPUTER ENGINEERING

Post-graduation Plans	Class of 2012 90% response
Employed	43
Graduate School	9
Military	3
Still Seeking	8
	_

81% utilized services provided by the CDC. Double majors reported in Biomedical Engineering, Computer Science, Mathematical Sciences, Mechanical Engineering, Physics, and Robotics Engineering.

WPI Average Salaries with a Bachelor's				
2012	2011	2010		
\$61,222	\$67,112	\$61,021		

Students in this major were employed by

American Education Services, Allegro MicroSystems, Inc., Analog Devices, Inc., Applico Inc., Aware, Inc., BAE Systems, Bank of America, Best Buy, Bose Corporation, Carousel Industries, Cognex Corporation, Dyn, EMC Corporation, Erallo Technologies Inc., Goodrich Corporation, HITT Contracting Inc., Hewlett-Packard, InsightSquared, Intel, Kohl's Illinois, Inc., Locust Valley Chamber of Commerce, The MathWorks, Inc., The MITRE Corporation, National Technical Systems, Inc., OpenMobile World Wide, Red Hat, Inc., The RoviSys Corporation, Self Employed, Sensata Technologies, Inc., Si Devices, SNC-Lavalin, Sun Life Assurance Company of Canada, Sun Rise Technology Co., Ltd, Teledyne Technologies Incorporated, Tyco, United States Air Force, United States Navy

ENVIRONMENTAL ENGINEERING

Post-graduation Plans	Class of 2012 89% response		
Employed	4		
Graduate School	3		
Military	0		
Still Seeking	1		

88% utilized services provided by the CDC. Double majors reported in Civil Engineering.

WPI Average Salaries with a Bachelor's				
2012	2011	2010		
\$41,133	NA	\$53,040		

Students in this major were employed by

DEKA Research and Development Corporation, United States Department of Employment & Training Administration, Woodard & Curran

MANUFACTURING ENGINEERING

Post-graduation Plans	Class of 2012 50% response
Employed	NA
Graduate School	NA
Military	1
Still Seeking	NA

100% utilized services provided by the CDC.

WPI Average Salaries with a Bachelor's				
2012	2011	2010		
NA	NA	NA		

Students in this major were employed by

United States Army

MECHANICAL ENGINEERING

Post-graduation Plans	Class of 2012 94% response	
Employed	65	
Graduate School	34	
Military	4	
Still Seeking	13	

83% utilized services provided by the CDC. Double majors reported in Biomedical Engineering, Electrical & Computer Engineering, and Robotics Engineering.

WPI Average Salaries with a Bachelor's				
2012	2011	2010		
\$61,154	\$57, 311	\$58,184		

Students in this major were employed by

A & M Tool & Die Co., Inc., Avery Dennison Corporation, Babcock Power Inc., Barnes & Noble, Bose Corporation, Branson, Butler America, Butler Automatic, CDI Corporation, ConforMIS, Cummins Inc., Dell Services Federal Government, Inc., ExxonMobil, General Dynamics Electric Boat, General Electric, Hitchiner Manufacturing Co., Inc., Honda R&D Americas, Inc., Hubbell Incorporated, IMCORP, Independent contractor, IonSense Inc., Jacobs, Jenike & Johanson, Inc., L-3 Communications Holdings, Inc., Leader Paper & Packaging Company, Maine Industrial Tire, Massachusetts Institute of Technology, MTV Aero Engineer, Naval Sea Systems Command, PerkinElmer Inc., Phoenix Manufacturing Inc., QinetiQ Group, Sensata Technologies, Inc., Shawmut Corporation, Siemens AG, Sigma Phi Epsilon Fraternity, Sturbridge Metallurgical Services, Inc., Spectra Energy Corp, The Spencer Turbine Company, Spire Metering Technology, Strum, Ruger & Co., Inc., Tegra Medical, Trelleborg AB, Tyco, United States Air Force, United States Army, United States Navy, U.S. Army Natick Soldier Systems Center, UTC- Hamilton Sundstrand, UTC- Pratt & Whitney, Worcester Polytechnic Institute, Zebediah



ROBOTICS ENGINEERING

Post-graduation Plans	Class of 2012 97% response		
Employed	19		
Graduate School	6		
Military	1		
Still Seeking	3		

83% utilized services provided by the CDC. Double majors reported in Mechanical Engineering & Computer Science.

WPI Average Salaries with a Bachelor's				
2012	2011	2010		
\$61,000	\$58,731	\$61,500		

Students in this major were employed by

Analog Devices, Inc., ArcBotics, Beta Dyne, Bluefin Robotics Corporation, Caterpillar, The Coca-Cola Company, DEKA Research and Development Corporation, HighRes Biosolutions, IEM, Innovation First International, Kiva Systems, MagneMotion, Inc, The MITRE Corporation, Protonex, Raytheon Company, Rothbury Software, United States Army, Windmill International, Inc.

MASTER'S & PHD DECISIONS

As reported by students of the Class of 2012

Status	20 90% res		20 92% re	11 sponse	20 95% res	
Employed	187	85%	221	88%	175	78%
Graduate School	25	11%	17	7%	29	13%
Military	1	1%	1	0%	2	1%
Total Placement	213	97 %	239	95 %	206	92 %
Still Seeking	7	3%	12	5%	18	8%
Students who used CDC Services		58%		59 %		64%



WPI Average Salaries with a Master's or PhD			
Major	2012	2011	2010
Biomedical Engineering	\$54,800	\$56,300	\$56,000
Chemical Engineering	\$85,000	\$60,000	\$60,395
Civil Engineering	\$65,611	\$72,000	\$63,067
Construction Project Management	\$42,000	\$81,000	\$62,500
Electrical & Computer Engineering	\$73,182	\$81,927	\$81,909
Environmental Engineering	\$46,000	NA	\$59,727
Fire Protection Engineering	\$72,278	\$70,438	\$66,286
Manufacturing Engineering	\$70,000	\$51,000	\$65,600
Material Science Engineering	\$60,000	\$61,500	\$53,333
Mechanical Engineering	\$71,471	\$64,524	\$67,653
Robotics Engineering	\$56,900	NA	NA

ARTS & SCIENCES



BACHELOR OF SCIENCE DECISIONS

Majors included: Actuarial Mathematics, Biochemistry, Biology & Biotechnology, Chemistry, Computer Science, Engineering Physics, Humanities & Arts, Interactive Media & Game Development, Interdisciplinary, Mathematical Sciences, Physics, Psychological Sciences, Society, Technology, & Policy and System Dynamics

Status	20 92% res		20 90% re:		20 95% re	
Employed	112	64%	122	61%	123	56%
Graduate School	38	21%	47	23%	53	24%
Military	0	0%	2	1%	2	1%
Total Placement	150	85 %	171	85%	178	81%
Still Seeking	26	15%	30	15%	43	19%
Students who used CDC Services		89 %		90 %		83%

DECISIONS BY MAJOR

As reported by students of the Class of 2012

ACTUARIAL MATHEMATICS

Post-graduation Plans	Class of 2012 100% response
Employed	11
Graduate School	2
Military	0
Still Seeking	2

87% utilized services provided by the CDC. Double majors reported in Computer Science.

WPI Average Salaries with a Bachelor's			
2012	2011	2010	
\$61,750	\$54,250	\$59,767	

Students in this major were employed by

Bank of America, John Hancock, Mercer LLC, Mount Pleasant Golf Club, Public Appeal, Sun Life Assurance Company of Canada, Tecolote Research, Inc., Towers Watson, Wood's Ambulance Inc.

BIOCHEMISTRY

Post-graduation Plans	Class of 2012 93% response	
Employed	8	
Graduate School	4	
Military	0	
Still Seeking	2	

93% utilized services provided by the CDC. Double majors reported in Biology & Biotechnology, Chemistry.

WPI Average Salaries with a Bachelor's			
2012	2011	2010	
NA	\$43,467	\$43,907	

Students in this major were employed by

MassBiologics, Ora, Shire HGT Plc., Broad Institute, Tootor.org, University of Massachusetts Medical School

BIOLOGY & BIOTECHNOLOGY

Post-graduation Plans	Class of 2012 90% response
Employed	20
Graduate School	9
Military	0
Still Seeking	9

97% utilized services provided by the CDC. Double majors reported in Biochemistry, Society Technology & Policy.

WPI Average Salaries with a Bachelor's			
2012	2011	2010	
\$44,372	\$42,914	\$44,381	

Students in this major were employed by

Agilux Laboratories, Bristol-Myers Squibb Company, Dana-Farber Cancer Institute, Joslin Diabetes Center, DPS Engineering, EMD Millipore Corporation, EpigenDx, Hepregen, Lonza Group Ltd., Microbiotix Inc., Rio Tinto, University of Massachusetts Medical School, Vistaprint

CHEMISTRY

Post-graduation Plans	Class of 2012 100% response
Employed	4
Graduate School	3
Military	0
Still Seeking	1

63% utilized services provided by the CDC.

WPI Average Salaries with a Bachelor's			
2012	2011	2010	
\$41,000	\$38,000	NA	

Students in this major were employed by

American Bioanalytical, Inc., Cabot Corporation, Covidien, Huntington Mark, LLC

COMPUTER SCIENCE

Post-graduation Plans	Class of 2012 90% response
Employed	32
Graduate School	8
Military	0
Still Seeking	4

93% utilized services provided by the CDC. Double majors reported in Electrical & Computer Engineering, Interactive Media & Game Development, Robotics Engineering.

WPI Average Salaries with a Bachelor's			
2012	2011	2010	
\$69,462	\$69,828	\$66,350	

Students in this major were employed by

Active Broadband Networks Inc., Aereo, Inc., Amazon, Aras Corps, athenahealth, Inc., BAE Systems, CE Technologies, Inc., Charles River Analytics Inc., EMC Corporation, DYMO Endicia, FactSet Research Systems Inc., Fidelity Investments, Google, HitPoint Inc., Microsoft, NVIDIA Corporation, Pegasystems Inc., Riverbed Technology, Rothbury Software, SoftRight, LLC., The Guidance Group, Veracode, Inc., ViaSat, Inc., Worcester Polytechnic Institute

ENGINEERING PHYSICS

Post-graduation Plans	Class of 2012 100% response
Employed	0
Graduate School	1
Military	0
Still Seeking	2

67% utilized services provided by the CDC.

WPI Average Salaries with a Bachelor's			
2012	2011	2010	
NA	NA	NA	

Students in this major were employed by

NA

HUMANITIES AND ARTS

Post-graduation Plans	Class of 2012 100% response
Employed	2
Graduate School	0
Military	0
Still Seeking	0

0% utilized services provided by the CDC.

WPI Average Salaries with a Bachelor's		
2012	2011	2010
NA	NA	NA

Students in this major were employed by

Summit Educational Group, Inc., Verizon Wireless

INTERACTIVE MEDIA & GAME DEVELOPMENT

Post-graduation Plans	Class of 2012 92% response
Employed	20
Graduate School	2
Military	0
Still Seeking	2

96% utilized services provided by the CDC. Double majors reported in Humanities & Arts.

WPI Average Salaries with a Bachelor's		
2012	2011	2010
\$37,137	\$62,143	\$34,250

Students in this major were employed by

Albert Einstein College of Medicine, Advanced Micro Devices, Inc., Dejobaan Games, Demiurge Studios, Fire Hose Games, Hillside School, Irrational Games, Kronos Incorporated, Self employed, Site Seeker, Subatomic Studios, Turbine, Inc., University of Wisconsin

INTERDISCIPLINARY

Post-graduation Plans	Class of 2012 100% response
Employed	1
Graduate School	0
Military	0
Still Seeking	0

100% utilized services provided by the CDC.

WPI Average Salaries with a Bachelor's		
2012	2011	2010
NA	NA	NA

Students in this major were employed by

eBay Inc.

MATHEMATICAL SCIENCES

Post-graduation Plans	Class of 2012 89% response
Employed	11
Graduate School	3
Military	0
Still Seeking	2

81% utilized services provided by the CDC. Double majors reported in Computer Science.

WPI Average Salaries with a Bachelor's		
2012	2011	2010
\$50,120	\$41,000	\$49,500

Students in this major were employed by

Bank of America, Conservation Trust of Puerto Rico, EMC Corporation, Epic Systems Corporation, Expicient Inc., GEX, Inc., Guy Carpenter & Company, LLC, Hyde School, Self employed

PHYSICS

Post-graduation Plans	Class of 2012 89% response
Employed	2
Graduate School	5
Military	0
Still Seeking	1

75% utilized services provided by the CDC. Double majors reported in Humanities & Arts, and Mathematical Sciences.

WPI Average Salaries with a Bachelor's		
2012	2011	2010
\$90,000	\$60,000	NA

Students in this major were employed by

Amazon

ARTS & SCIENCES



PSYCHOLOGICAL SCIENCES

Post-graduation Plans	Class of 2012 100% response
Employed	0
Graduate School	1
Military	0
Still Seeking	0

0% utilized services provided by the CDC. Double majors reported in Society, Technology & Policy

WPI Average Salaries with a Bachelor's			
2012	2011	2010	
NA	\$32,000	NA	

Students in this major were employed by

NA

SOCIETY, TECHNOLOGY & POLICY

Post-graduation Plans	Class of 2012 100% response
Employed	0
Graduate School	0
Military	0
Still Seeking	1
1000/ utilized complete manufad buthe CDC	

100% utilized services provided by the CDC.

WPI Average Salari	es with a Bachelor's	
2012	2011	2010
NA	NA	NA

Students in this major were employed by

NA

MASTER'S & PHD DECISIONS

As reported by students of the Class of 2012

Status	20 96% res		20 93% re:		20 92% re:	-
Employed	78	88%	98	90%	89	85%
Graduate School	10	11%	9	8%	10	10%
Military	0	0%	0	0%	0	0%
Total Placement	88	99 %	107	98 %	99	95 %
Still Seeking	1	1%	2	2%	б	5%
Students who used CDC Services		56%		45%		36%



WPI Average Salaries with a Master's or PhD			
Major	2012	2011	2010
Applied Mathematics	NA	\$70,000	NA
Applied Statistics	NA	\$64,200	NA
Biochemistry	NA	\$50,000	NA
Biology & Biotechnology	NA	\$44,250	\$52,000
Chemistry	NA	NA	NA
Computer Science	\$89,592	\$78,771	\$63,500
Financial Math	\$77,775	\$85,000	NA
Interdisciplinary Studies Bioscience Administration	NA	\$91,136	\$67,200
Interdisciplinary Studies Power Systems Management	NA	NA	\$82,000
Interdisciplinary Studies System Engineering	NA	NA	NA
Industrial Mathematics	\$82,000	NA	\$130,500
Mathematical Sciences	\$40,000	NA	NA
Mathematics for Educators	NA	\$61,667	NA
Medical Physics	NA	NA	NA
Physics	\$40,000	\$67,749	\$115,000
System Dynamics	\$170,000	NA	\$123,650



SCHOOL OF BUSINESS

BACHELOR OF SCIENCE DECISIONS

Majors included: Industrial Engineering, Management, Management Engineering and Management Information Systems

Status	20 91% res		20 96% re:		20 98% re:	-
Employed	31	78%	40	85%	46	78%
Graduate School	3	7%	3	6%	4	7%
Military	2	5%	1	2%	1	2%
Total Placement	36	90 %	44	93 %	51	87 %
Still Seeking	4	10%	3	7%	8	13%
Students who used CDC Services		85%		98 %		97 %

DECISIONS BY MAJOR

As reported by students of the class of 2012

INDUSTRIAL ENGINEERING

Post-graduation Plans	Class of 2012 100% response
Employed	4
Graduate School	1
Military	0
Still Seeking	1

83% utilized services provided by the CDC. Double majors reported in Mathematical Sciences.

WPI Average Salaries with a Bachelor's			
2012	2011	2010	
\$42,800	\$59,688	\$58,813	

Students in this major were employed by

Veterans Health Administration, Wayfair LLC.

MANAGEMENT

Post-graduation Plans	Class of 2012 75% response
Employed	2
Graduate School	1
Military	0
Still Seeking	0
CTO(willing daganing a married discussion CDC	

67% utilized services provided by the CDC.

WPI Average Salaries with a Bachelor's			
2012	2011	2010	
NA	\$55,000	\$50,000	

Students in this major were employed by

Commonwealth Financial Network, Project Bread – The Walk for Hunger SM

MANAGEMENT ENGINEERING

Post-graduation Plans	Class of 2012 90% response
Employed	20
Graduate School	1
Military	2
Still Seeking	3

92% utilized services provided by the CDC.

WPI Average Salaries with a Bachelor's				
2012	2011	2010		
\$56,075	\$54,500	\$54,700		

Students in this major were employed by

Arbor Air, athenahealth, Inc, Avery Dennison Corporation, Barton Industries, UTC - Carrier Corporation, ebm-papst Inc, Eggrock Modular Solutions, Liberty Mutual Insurance, LSNE Contract Manufacturing, MBX Training, Medtronic, Inc., Microway, PC Connection, Inc., RP Automation, Solarius Development Inc., The Volpe National Transportation Systems Center, United States Navy, UTC- Pratt & Whitney, Walsh Group, Worcester Polytechnic Institute

MANAGEMENT INFORMATION SYSTEMS

Post-graduation Plans	Class of 2012 100% response
Employed	5
Graduate School	0
Military	0
Still Seeking	0
80% utilized services provided by the CDC	

80% utilized services provided by the CDC.

WPI Average Salaries with a Bachelor's					
2012	2011	2010			
\$59,667	\$62,000	\$55,375			

Students in this major were employed by Communispace, Fidelity Investments, Dymocon


MASTER'S DECISIONS

As reported by students of the Class of 2012

Status	2012 100% response		2011 89% response		2010 93% response	
Employed	83	94%	54	81%	56	88%
Graduate School	4	5%	3	4%	0	0%
Military	0	0%	0	0%	0	0%
Total Placement	87	99 %	57	85%	56	88%
Still Seeking	1	1%	10	15%	8	12%
Students who used CDC Services		56%		76 %		75%

WPI Average Salaries with a Master's			
Major	2012	2011	2010
Information Technology	\$65,000	\$62,000	\$63,000
Marketing & Technological Innovation	\$52,000	\$75,000	\$57,500
MBA	\$84,175	\$75,429	\$61,800
Operations Design & Leadership	NA	NA	\$71,667

WOMEN AND UNDERREPRESENTED STUDENTS



WOMEN STUDENTS CLASS OF 2012

There were 287 Bachelor's, Master's, and PhD women in the Class of 2012.

Status	2012 97% response		2011 92% response		2010 95% response	
Employed	202	70%	211	71%	195	67%
Graduate School	54	17%	62	21%	62	21%
Military	0	0%	2	1%	2	1%
Total Placement	256	88%	275	93 %	259	89 %
Still Seeking	22	13%	23	7%	33	11%
Students who used CDC Services		79 %		93 %		84%

WPI Women Average Salaries				
Major	Bachelor's	Master's/PhD		
Engineering	\$57,561	\$66,625		
Humanities & Arts	NA	NA		
School of Business	\$53,767	\$65,500		
Sciences	\$49,650	\$76,500		

CLASS OF 2012 UNDER-REPRESENTED STUDENTS

There were 113 Bachelor's, Master's, and PhD underrepresented students in the Class of 2012. (includes African American, American Indian/Alaskan Native, Asian/Pacific Islander and Hispanic)

Post-graduation Plans for Class of 2012					
	Employed	Graduate School	Military	Total Placement	Still Seeking
African American	5	1	0	6	4
Hispanic	21	3	0	24	7
Asian/Pacific Islander	41	4	0	45	11
American Indian/ Alaskan Native	NA	NA	NA	NA	NA
All Class of 2012 86% response	67 69%	8 8%	0 0%	75 77%	22 22%
All Class of 2011 95% response	94 68%	29 21%	3 2%	126 91%	13 9%
All Class of 2010 94% response	80 62%	28 21%	0 0%	108 83%	22 17%
Students who used CDC Services	2012 83%		2011 79%		2010 72%

WPI Underrepresented Students Average Salaries				
Major	Bachelor's	Master's/PhD		
Engineering	\$49,625	\$71,667		
Humanities and Arts	\$48,000	NA		
Interdisciplinary	NA	NA		
School of Business	NA	NA		
Sciences	\$33,000	NA		

NOTABLE EMPLOYERS OF THE CLASS OF 2012

Includes employers who regularly recruit Bachelor's, Master's & PhD graduates.

General Electric

Abbott Health Care Company Amazon American Bioanalytical, Inc. **Analog Devices** Athenahealth Avery Dennison Corporation **BAE Systems** Bank of America **B/E** Aerospace Blackbaud, Inc. **Bluefin Robotics** Boeing **Boston Biomedical Associates Boston Dynamics Boston Scientific Bristol-Myers Squibb** Caterpillar, Inc. CDM Smith The Coca-Cola Company ConforMIS Consigli Construction Co., Inc. ConstantContact Covidien Cummins, Inc. Dana-Farber Cancer Institute Dejobaan Games Dyn eBay, Inc. **EMC** Corporation **Exxon Mobil Corporation** Federal Aviation Administration The Federal Reserve Bank of Boston Fidelity Fire Hose Games **General Dynamics**

Google GZA GeoEnvironmental, Inc. The Hanover Insurance Group, Inc. Hitchiner Manufacturing Co., Inc. IBM **Intel Corporation IPG Photonics Corporation** Irrational Games Johnson & Johnson - DePuy Spine, Inc. KAYAK.com MagneMotion, Inc. Massachusetts Institute of Technology The MathWorks, Inc. Microsoft The MITRE Corporation National Grid USA Service Company, Inc. NSTAR Oracle Pegasystems Inc. PepsiCo, Inc. QinetiQ Group Qualcomm Incorporated **Raytheon Company Rogers** Corporation Rolf Jensen & Associates, Inc. Schlumberger Limited Spectra Energy Corp Sturm, Ruger, & Co., Inc. Suffolk Construction Tyco **UMass Medical School United Technologies Corporation** Vistaprint

WPI GRADUATES EMERGE WITH A PASSION FOR DISCOVERY, ABLE TO TACKLE THE MOST CHALLENGING PROBLEMS FACING OUR WORLD IN THE MOST INNOVATIVE AND INTEREST-ING WAYS. THEY ARE NOW PRACTICING PROFESSIONALS, RESEARCHERS, SCHOLARS, AND EMERGING LEADERS.



Career Development Center

 Phone
 508-831-5260

 Fax
 508-831-5827

 Email
 cdc@wpi.edu

 www.wpi.edu/+cdc



Worcester Polytechnic Institute 100 Institute Road Worcester, MA 01609